


Annual Report: 2016 School Number: 072472 School Name: North-West College Status: Submitted

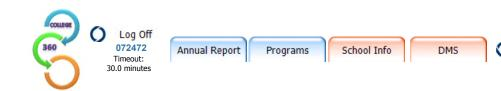
Address1: 3791 E. City: Long State: CA Zip: 90815

GRADUATION AND FMPI OYMENT CHART																
	GRADUATION AND EMPLOYMENT CHART You must SAVE the G&E form to calculate totals															
		Yo	u must	SAVE t	ne G&E	torm to	calcula	ate tota	IS		1					
Cancel									✓	Complete			S	ave		
Approved Program Title:		c Medical	Sonograpl	her					1							
Program Code:	164 Diploma															
Credential:	Diploma															
Report Date:	//2016	7/2016 Program Length in Months: 9 20														
Beginning Date:	10/2012		End Date	:			9/2013									
Is this chart for a satellite location? O Yes O No	9)															
Is this chart for a program offered 100% via Distance	Education?	Yes	● No		ORTIN	C DEDI	0.0									
	REPORTING PERIOD 10/12 11/12 12/12 01/13 02/13 03/13 04/13 05/13 06/13 07/13 08/13 09/13 Total															
Class Start Date (eg 01/11):	10/12			1				05/13	06/13	07/13	08/13		09/13		Total	%
Number Started:	0	0	0	0	0	0	0	0	0	0	0		0		0	
Transfers to Another Program:	0	0	0	0	0	0	0	0	0	0	0		0		0	0%
Transfers from Another Program:	0	0	0	0	0	0	0	0	0	0	0		0		0	0%
Total Starts (+/- Transfers):	0	0	0	0	0	0	0	0	0	0	0		0		0	
Unavailable for Graduation:	0	0	0	0	0	0	0	0	0	0	0		0		0	0%
Students Available For Graduation:	0	0	0	0	0	0	0	0	0	0	0		0		0	0%
Withdrawn/Terminated Students:	0	0	0	0	0	0	0	0	0	0	0		0		0	0%
Graduates within 150% Program Length:	0	0	0	0	0	0	0	0	0	0	0		0		0	0%
GRADUATION RATE	0%	0%	0% 0% 0% 0% 0% 0%						0%	0%	0%		0%			0%
Graduates - Further Education:	0	0	0	0	0	0	0	0	0	0	0		0		0	0%
Graduates - Unavailable for Employment:	0	0	0	0	0	0	0	0	0	0	0		0		0	0%
	0	0	0	0	0	0	0	0	0	0	0		0		0	0%
Graduates - Employed in Field:	0	0	0	0	0	0	0	0	0	0	0		0		0	0%
EMPLOYMENT RATE	0%	0%	0%	0%	0%	0%	0%	0%	0%	0%	0%		0%			0%
Graduates - Unrelated Occupation:	0	0	0	0	0	0	0	0	0	0	0		0		0	0%
Graduates - Unemployed:	0	0	0	0	0	0	0	0	0	0	0		0		0	0%
Graduates - Unknown:	0	0	0	0	0	0	0	0	0	0	0		0		0	0%
Non-Graduated Students Who Obtained Training Related Employment	0	0	0	0	0	0	0	0	0	0	0		0		0	0%
- 1 15 11		0%	0%	0%	0%	0%	0%	0%	0%	0%	0%		0%			0%
	LICE	NCIIDE	/ CEDT	TETCAT	TON EV	AMTRIA	TTON D	ASS RAT	EC CD	DT						
Licensure / Certification Name:	LICE	HOUKE	/ CEKI	IFICAI	TOIA EX	AULUM	I TON P	MJJ KAI	ES CHA	Ark I						
1. Class Start Date:	10/12	11/12	12/12	01/13	02/13	03/13	04/13	05/13	06/13	07/13	08/13		09/13			$\overline{}$
				_		-	0	0	0	0	0		0		0	
3. # of Graduates Taking Exam:	0	0	0	0	0	0	0	0	0	0	0		0		0	
4. # of Graduates Passing Exam:	0	0	0	0	0	0	0	0	0	0	0		0		0	
5. Percentage of Grads Passing Exam:	0	0	0	0	0	0	0	0	0	0	0		0		0	Avg.
Licensure / Certification Examination Agency Rate:	0	0	0	0	0	0	0	0	0	0	0		0		0	0
Cancel													9	ave		



North-West Status: Submitted Annual Report: School Number: School Name: 2016 072472 College 3791 E.

Address1: 3791 E. City: Long Beach			CA	e	Zip:	90815								
			GRADI	JATION	AND E	MPLOYI	MENT C	HART						
		Yo	u must	SAVE ti	ne G&E	form to	calcula	te tota	ls					
Cancel									✓	Complete		Save		
Approved Program Title:		dministrat	ive Assista	nt					ı					
Program Code: Credential:	126 Diploma													
Report Date:	7/2016		_			2)	8							
report bace.	7,2010		Program	Length in	Months:									
Beginning Date:	4/2014		End Date	:			3/2015							
Is this chart for a satellite location? Yes No U Is this chart for a program offered 100% via Distance Education? Yes No U														
Is this chart for a program offered 100% via Distance	Education	Yes	● No [§]											
						G PERIO							11	
Class Start Date (eg 01/11):	04/14	05/14	06/14	07/14	08/14	09/14	10/14	11/14	12/14	01/15	02/15	03/15	Total	%
Number Started:	0	0	0	0	0	0	0	0	0	0	0	0	0	
Transfers to Another Program:	0	0	0	0	0	0	0	0	0	0	0	0	o	0%
Transfers from Another Program:	0	0	0	0	0	0	0	0	0	0	0	0	0	0%
Total Starts (+/- Transfers):	0	0	0	0	0	0	0	0	0	0	0	0	0	
Unavailable for Graduation:	0	0	0	0	0	0	0	0	0	0	0	0	0	0%
Students Available For Graduation:	0	0	0	0	0	0	0	0	0	0	0	0	0	0%
Withdrawn/Terminated Students:	0	0	0	0	0	0	0	0	0	0	0	0	0	0%
Graduates within 150% Program Length:	0	0	0	0	0	0	0	0	0	0	0	0	0	0%
GRADUATION RATE	0%	0%	0%	0%	0%	0%	0%	0%	0%	0%	0%	0%		0%
Graduates - Further Education:	0	0	0	0	0	0	0	0	0	0	0	0	0	0%
Graduates - Unavailable for Employment:	0	0	0	0	0	0	0	0	0	0	0	0	0	0%
	0	0	0	0	0	0	0	0	0	0	0	0	0	0%
Graduates - Employed in Field:	0	0	0	0	0	0	0	0	0	0	0	0	0	0%
EMPLOYMENT RATE	0%	0%	0%	0%	0%	0%	0%	0%	0%	0%	0%	0%		0%
Graduates - Unrelated Occupation:	0	0	0	0	0	0	0	0	0	0	0	0	0	0%
Graduates - Unemployed:	0	0	0	0	0	0	0	0	0	0	0	0	0	0%
Graduates - Unknown:	0	0	0	0	0	0	0	0	0	0	0	0	o	0%
Non-Graduated Students Who Obtained Training Related Employment	0	0	0	0	0	0	0	0	0	0	0	0	0	0%
Employment Rate with Non-Graduated Employed Students	0%	0%	0%	0%	0%	0%	0%	0%	0%	0%	0%	0%		0%
	LICE	NSURE	/ CERT	IFICAT	ION EX	AMINA	TION PA	SS RAT	ES CHA	RT				
Licensure / Certification Name:														
								11/14				03/15		
Number of Graduates: To Graduates Taking Exam:	0						0	0	0	0	0	0	0	\vdash
4. # of Graduates Passing Exam:	0						0	0	0	0	0	0	0	\vdash
					0			0	0	0		<u> </u> 0	0	Avg.
Licensure / Certification Examination Agency Rate:	0				0	0	0	0	0	0	0	0	1	Avg.
						<u>استار</u>						<u> </u>		
Cancel												Save		



Annual Report: 2016 School Number: 072472 School Name: College Status: Submitted

Address1: **3791 E.** City: **Long** State: **CA** Zip: **90815**


		Yo				MPLOYI form to		te total	ls						
Cancel			u must	<u> </u>	iic dul		Cuicuia	ic total		Complete			Sav	/e	
Approved Program Title:	Medical A	ssistant													
Program Code:	124														
Credential:	Diploma					4.						1			
Report Date:	7/2016		Program	Length in	Months:		8								
Beginning Date:	4/2014		End Date	:			3/2015								
Is this chart for a satellite location? O Yes No				50.											
Is this chart for a program offered 100% via Distance	Education	Yes	No												
				REF	PORTIN	G PERI	DD								
Class Start Date (eg 01/11):	04/14	05/14	06/14	07/14	08/14	09/14	10/14	11/14	12/14	01/15	02/15		03/15	Total	%
Number Started:	3	7	7	8	7	4	6	2	0	7	6		6	63	
Transfers to Another Program:	0	0	0	0	0	0	0	0	0	0	0		0	0	0%
Transfers from Another Program:	0	0	0	0	0	0	0	0	0	0	0		0	0	0%
Total Starts (+/- Transfers):	3	7	7	8	7	4	6	2	0	7	6		6	63	
Unavailable for Graduation:	0	0	0	0	0	0	0	0	0	0	0	T	0	0	0%
Students Available For Graduation:	3	7	7	8	7	4	6	2	0	7	6	j	6	63	100%
Withdrawn/Terminated Students:	1	2	5	0	2	2	2	0	0	1	1		2	18	29%
Graduates within 150% Program Length:	2	5	2	8	5	2	4	2	0	6	5		4	45	71%
GRADUATION RATE	67%	71 %	29%	100%	71%	50%	67%	100%	0%	86%	83%		67%		71%
Graduates - Further Education:	0	0	0	0	0	0	0	0	0	0	0	\sqcap	0	0	0%
Graduates - Unavailable for Employment:	0	0	0	0	0	0	0	0	0	0	0	İ	0	0	0%
Graduates - Available for Employment:	2	5	2	8	5	2	4	2	0	6	5		4	45	100%
Graduates - Employed in Field:	2	5	2	6	3	1	2	2	0	4	4		2	33	73%
EMPLOYMENT RATE	100%	100%	100%	75%	60%	50%	50%	100%	0%	67%	80%		50%		73%
Graduates - Unrelated Occupation:	0	0	0	0	0	0	0	0	0	0	0		0	0	0%
Graduates - Unemployed:	0	0	0	2	2	1	2	0	0	2	1		2	12	27%
Graduates - Unknown:	0	0	0	0	0	0	0	0	0	0	0		0	0	0%
Non-Graduated Students Who Obtained Training Related Employment	11()	0	0	0	0	0	0	0	0	0	0		0	O	0%
Employment Rate with Non-Graduated Employed Students	100%	100%	100%	75%	60%	50%	50%	100%	0%	67%	80%		50%		73%
	LICE	NSURF	/ CERT	IFICAT	ION EX	AMINA	TION PA	ASS RAT	ES CHA	RT					
Licensure / Certification Name:			,												
								11/14	12/14	01/15	02/15		03/15		
2. Number of Graduates:				1	1	_	4	2	0	6	5	_	4	45	
3. # of Graduates Taking Exam:							0	0	0	0	0	-	0	0	
4. # of Graduates Passing Exam:	0	0	0	0	0	0	0	0	0	0	0		0	0	
5. Percentage of Grads Passing Exam:					_	0	0	0	0	0	0	_	0	0	Avg.
Licensure / Certification Examination Agency Rate:	0	0	0	0	0	0	0	0	0	0	0		0	0	0
Cancel													Sav	/e	



Annual Report: 2016 School Number: 072472 School Name: North-West College Status: Submitted

Address1: 3791 E. City: Long State: CA Zip: 90815

			GRADI	JATION	AND E	MPLOY	MENT C	HART							
		Yo	u must	SAVE t	ne G&E	form to	calcula	te tota	s						
Cancel									✓	Complete			Sav	/e]
Approved Program Title:	Medical I	nsurance l	Biller and (Coder					,						
Program Code:	128		<u> </u>												
Credential:	Diploma												1		
Report Date:	7/2016		Program	Length in	Months:	9)	8								
Beginning Date:	4/2014		End Date	:			3/2015								
Is this chart for a satellite location? Yes No No															
Is this chart for a program offered 100% via Distance Education? Yes No REPORTING PERIOD															
Class Start Date (eg 01/11):	04/14												Total	%	
Number Started:	3	03/14	1	2	2	4	0	2	0	2	1	0	, 10	17] '
Transfers to Another Program:	0	0	0	0	0	0	0	0	0	0	0	0		0	0%
Transfers from Another Program:						0	0	0	0	0	0	0		0	0%
Total Starts (+/- Transfers):	3	0	1	2		4	0	2	0	2	1	0		17	
Unavailable for Graduation:	-	0	-	0	0	0	0	0	0	0	0	0		0	0%
Students Available For Graduation:	3	0	1	2	2	4	0	2	0	2	1	0		17	100%
Withdrawn/Terminated Students:	-		0			2	0	0	0	0	0	0		3	18%
Graduates within 150% Program Length:	3	0	1	1	2	2	0	2	0	2	1	0		14	82%
GRADUATION RATE	-		100%	50%	100%		0%		0%	100%	100%	0%)		82%
Graduates - Further Education:	0	0	0	0	0	0	0	0	0	0	0	0		0	0%
Graduates - Unavailable for Employment:	0	0	0	0	0	0	0	0	0	0	0	0		0	0%
Graduates - Available for Employment:	3	0	1	1	2	2	0	2	0	2	1	0		14	100%
Graduates - Employed in Field:	3	0	1	1	0	1	0	1	0	2	1	0		10	71%
EMPLOYMENT RATE	100%	0%	100%	100%	0%	50%	0%	50%	0%	100%	100%	0%)		71%
Graduates - Unrelated Occupation:						0	0	0	0	0	0	0		0	0%
Graduates - Unemployed:	0	0	0	0	2	1	0	1	0	0	0	0		4	29%
Graduates - Unknown:		0	0	0	0	0	0	0	0	0	0	0		0	0%
Non-Graduated Students Who Obtained Training Related Employment	0	0	0	0	0	0	0	0	0	0	0	0		o	0%
Employment Rate with Non-Graduated Employed Students	100%	0%	100%	100%	0%	50%	0%	50%	0%	100%	100%	0%)		71%
	LICE	NSURF	/ CERT	IFICAT	ION EX	AMINA [*]	TION PA	SS RAT	ES CHA	RT					
Licensure / Certification Name:			, -=					,							
	04/14	05/14	06/14	07/14	08/14	09/14	10/14	11/14	12/14	01/15	02/15	03/	15		
2. Number of Graduates:		0	1			2	0	2	0	2	1	0		14	
3. # of Graduates Taking Exam:						0	0	0	0	0	0	0		0	
4. # of Graduates Passing Exam:	0	0	0	0	0	0	0	0	0	0	0	0		0	
5. Percentage of Grads Passing Exam:		0	0	0	0	0	0	0	0	0	0	0		0	Avg.
Licensure / Certification Examination Agency Rate:	0	0	0	0	0	0	0	0	0	0	0	0		0	o
Cancel												-	Sav	/e	



Annual Report: 2016 School Number: 072472 School Name: School Name: School North-West College

Address1: 3791 E. Long State: CA Zip: 90815

							MENT C								
		Yo	u must	SAVE t	he G&E	form to	calcula	ite tota	ls		1				
Cancel									✓	Complete			Sav	е	
Approved Program Title:	Pharmac	y Technici	an				0								
Program Code:	146														
Credential:	Diploma						1		ļ						
Report Date:	7/2016		Program	Length in	Months:	9	9								
Beginning Date:	3/2014		End Date	:			2/2015								
Is this chart for a satellite location? O Yes No	9														
Is this chart for a program offered 100% via Distance	Education	ion? O Yes No													
					PORTIN	G PERI	OD								
Class Start Date (eg 01/11):	03/14	04/14	05/14	06/14	07/14	08/14	09/14	10/14	11/14	12/14	01/15	02/15		Total	%
Number Started:	0	3	0	2	1	2	2	1	0	1	3	3		18	
Transfers to Another Program:	0	0	0	0	0	0	0	0	0	0	0	0		0	0%
Transfers from Another Program:	0	0	0	0	0	0	0	0	0	0	0	0		0	0%
Total Starts (+/- Transfers):	0	3	0	2	1	2	2	1	0	1	3	3		18	
Unavailable for Graduation:	0	0	0	0	0	0	0	0	0	0	0	0		0	0%
Students Available For Graduation:	0	3	0	2	1	2	2	1	0	1	3	3		18	100%
Withdrawn/Terminated Students:	0	0	0	0	0	1	2	1	0	0	0	1		5	28%
Graduates within 150% Program Length:	0	3	0	2	1	1	0	0	0	1	3	2		13	72%
GRADUATION RATE	0%	100%	0%	100%	100%	50%	0%	0%	0%	100%	100%	67%			72%
													=		
Graduates - Further Education:	0	0	0	0	0	0	0	0	0	0	0	0		0	0%
Graduates - Unavailable for Employment:	0	0	0	0	0	0	0	0	0	0	0	0		0	0%
Graduates - Available for Employment:	0	3	0	2	1	1	0	0	0	1	3	2		13	100%
Graduates - Employed in Field:	0	2	0	2	1	0	0	0	0	1	3	1		10	77%
EMPLOYMENT RATE	0%	67%	0%	100%	100%	0%	0%	0%	0%	100%	100%	50%			77%
Graduates - Unrelated Occupation:	0	0	0	0	0	0	0	0	0	0	0	0		0	0%
Graduates - Unemployed:	0	1	0	0	0	1	0	0	0	0	0	1		3	23%
Graduates - Unknown:	0	0	0	0	0	0	0	0	0	0	0	0		0	0%
Non-Graduated Students Who Obtained Training Related Employment		0	0	0	0	0	0	0	0	0	0	0		0	0%
Employment Rate with Non-Graduated Employed Students	0%	67%	0%	100%	100%	0%	0%	0%	0%	100%	100%	50%			77%
											'			'	
Licensure / Certification Name:	LICI	ENSURE	/ CERT	IFICAT	ION EX	AMINA	TION PA	ASS RAT	ES CHA	IRT					
1. Class Start Date:	03/14	04/14	05/14	06/14	07/14	08/14	09/14	10/14	11/14	12/14	01/15	02/15			1
2. Number of Graduates:	03/14	3	03/14	2	1	1	09/14	0	0	1	3	2		13	
3. # of Graduates Taking Exam:	0	0	1	0	0	0	0	0	0	0	0	0		0	
4. # of Graduates Passing Exam:	0	0	0	0	0	0	0	0	0	0	0	0		0	
5. Percentage of Grads Passing Exam:	0	0	0	0	0	0	0	0	0	0	0	0		0	Avg.
Licensure / Certification Examination Agency Rate:	0	0	0	0	0	0	0	0	0	0	0	0		0	0
Cancel	i 				i i					<u> </u>			Sav	e	



Annual Report: 2016 School Number: 072472 School Name: North-West College Status: Submitted

Address1: 3791 E. City: Long State: CA Zip: 90815

			GRADUATION AND EMPLOYMENT CHART													
	GRADUATION AND EMPLOYMENT CHART You must SAVE the G&E form to calculate totals															
	Ι	Yo	u must	SAVE t	he G&E	form to	calcula	te total	s		<u> </u>					
Cancel	☑ Complete												S	ave		
Approved Program Title:	Surgical T	echnology	У													
Program Code: Credential:	166 Diploma		_													
			_		6	2)	15									
Report Date:	7/2016		Program	Length in	Months:		13									
Beginning Date:	6/2013		End Date	:			5/2014									
Is this chart for a satellite location? O Yes No	9)															
Is this chart for a program offered 100% via Distance	Education?	Yes	● No [§]													
	rt Date (eg 01/11): REPORTING PERIOD rt Date (eg 01/11): 06/13 07/13 08/13 09/13 10/13 11/13 12/13 01/14 02/14 03/14 04/14 05/14 Total															
Class Start Date (eg 01/11):	06/13	07/13	08/13	09/13	10/13	11/13	12/13	01/14	02/14	03/14	04/14		05/14		Total	%
Number Started:	0	0	0	0	0	0	0	0	0	0	0		0		0	
Transfers to Another Program:	0	0	0	0	0	0	0	0	0	0	0		0		0	0%
Transfers from Another Program:	0	0	0	0	0	0	0	0	0	0	0		0		0	0%
Total Starts (+/- Transfers):	0	0	0	0	0	0	0	0	0	0	0		0		0	
Unavailable for Graduation:	0	0	0	0	0	0	0	0	0	0	0		0		0	0%
Students Available For Graduation:	0	0	0	0	0	0	0	0	0	0	0		0		0	0%
Withdrawn/Terminated Students:	0	0	0	0	0	0	0	0	0	0	0		0		0	0%
Graduates within 150% Program Length:	0	0	0	0	0	0	0	0	0	0	0		0		0	0%
GRADUATION RATE	0%	0%	0%	0%	0%	0%	0%	0%	0%	0%	0%		0%			0%
Graduates - Further Education:	0	0	0	0	0	0	0	0	0	0	0		0		0	0%
Graduates - Unavailable for Employment:	0	0	0	0	0	0	0	0	0	0	0		0		0	0%
	0	0	0	0	0	0	0	0	0	0	0		0		0	0%
Graduates - Employed in Field:	0	0	0	0	0	0	0	0	0	0	0		0		0	0%
EMPLOYMENT RATE	0%	0%	0%	0%	0%	0%	0%	0%	0%	0%	0%		0%			0%
Graduates - Unrelated Occupation:	0	0	0	0	0	0	0	0	0	0	0		0		0	0%
Graduates - Unemployed:	0	0	0	0	0	0	0	0	0	0	0		0		0	0%
Graduates - Unknown:	0	0	0	0	0	0	0	0	0	0	0		0		0	0%
Non-Graduated Students Who Obtained	0	0	0	0	0	0	0	0	0	0	0		0		0	0%
Training Related Employment Employment Rate with Non-Graduated Employed Students		0%	0%	0%	0%	0%	0%	0%	0%	0%	0%		0%			0%
			<u> </u>	!					l		[L					
Figure / Contification No.	LICE	NSURE	/ CERT	IFICAT	ION EX	AMINA	TION PA	ASS RAT	ES CHA	RT						
Licensure / Certification Name: 1. Class Start Date:	06/13	07/13	08/13	09/13	10/13	11/13	12/13	01/14	02/14	03/14	04/14		05/14	1		Т
						0	0	0	02/14	0	0		03/14		0	$\overline{}$
3. # of Graduates Taking Exam:						0	0	0	0	0	0		0		0	
4. # of Graduates Passing Exam:	0			0	0	0	0	0	0	0	0		0		0	†
5. Percentage of Grads Passing Exam:	0	0	0	0	0	0	0	0	0	0	0		0		0	Avg.
Licensure / Certification Examination Agency Rate:	0	0	0	0	0	0	0	0	0	0	0		0		0	0
					<u>, </u>	<u>, </u>								21/2		
Cancel	I				I	I	I						5	ave		



North-West Annual School School Status: Submitted 072472 2016 Report: Number: Name: College

Long

3791 E.

Cancel

Zip: **90815** CA Address1: City: State: **Burnett St.** Beach **GRADUATION AND EMPLOYMENT CHART** You must SAVE the G&E form to calculate totals Cancel **✓** Complete Save Approved Program Title: Vocational Nurse 1715 Program Code Credential: Diploma 15 7/2016 Report Date: Program Length in Months: 🤎 Beginning Date: 6/2013 End Date: 5/2014 Is this chart for a satellite location? O Yes O No Is this chart for a program offered 100% via Distance Education? \bigcirc Yes $\, leftilde{left}$ No $\, leftilde{m{arphi}}$ REPORTING PERIOD 06/13 07/13 08/13 09/13 10/13 11/13 12/13 01/14 02/14 03/14 04/14 05/14 Class Start Date (eg 01/11): Total 0 20 Number Started: 0 0 0 0 0 20 0 0 0 0 0 0 0 0 0 0 0 0% 0 Transfers to Another Program: 0 0 0 0 0 0 0 0 0 0 0 0 0% Fransfers from Another Program: Total Starts (+/- Transfers): 0 0 0 0 0 20 20 0 0 0 0 0 0 0 0 0 0 0 0 0 0 0 0 0% <u> Jnavailable for Graduatio</u>n: 🤎 Students Available For Graduation: lo lo lo 0 0 lo lo 0 0 0 0 20 20 100% 0 0 0 0 0 0 lo 0 0 0 12 60% lo 12 Withdrawn/Terminated Students: Graduates within 150% Program Length: 0 0 0 8 lo lo lo lo 0 0 0 0 8 40% 40% **GRADUATION RATE 0% 10**% **10**% **10**% **10**% **10**% **10**% 0% 0% 0% 0% 40% 0 0 0 0 0 0 0 0% 0 0 0 0 Graduates - Further Education: 0 0 0 0 0 0 0 0 0 0 0 Graduates - Unavailable for Employment: 🤎 100% Graduates - Available for Employment: Graduates - Employed in Field: 0 0 0 0 0 0 0 0 0 0 6 75% **EMPLOYMENT RATE 0%** 0% **lo**% **lo**% **lo**% **lo**% 0% 0% 0% 0% 0% **|75**% **75**% 0 0 0 0 0 llo 0 0 0 0 0 0% Graduates - Unrelated Occupation: 0 Graduates - Unemployed: 0 0 0 0 0 0 0 0 0 0 2 25% 0 lo 0 0 lo n O O 0 0 o 0% n Graduates - Unknown: Non-Graduated Students Who Obtained 0 0 0 0 0 0 0 0 0 0 0% Training Related Employment **Employment Rate with** 0% 75% **75**% 0% 0% 0% 0% **|0**% 0% 0% 0% 0% Non-Graduated Employed Students LICENSURE / CERTIFICATION EXAMINATION PASS RATES CHART Licensure / Certification Name: BVNPT 08/13 06/13 10/13 11/13 12/13 01/14 02/14 09/13 04/14 05/14 . Class Start Date 2. Number of Graduates: 0 0 0 0 0 0 0 0 0 0 8 3. # of Graduates Taking Exam: 0 **l**lo **l**lo 0 0 0 8 llo **l**lo 0 **l**lo 0 0 4. # of Graduates Passing Exam: 5. Percentage of Grads Passing Exam: 0 0 0 0 0 100 100 l٥ l٥ l٥ l٥ lo Avg. icensure / Certification Examination Agency Rate: 0 0 0 0 0 0 0 0 **∥**0 0 0 0 0

HELP?

Save